

Amarr Designer's Choice

Energy Efficient Steel Carriage House Garage Doors



Design and energy efficiency make the Amarr Designer's Choice doors popular models. With triple-layer construction and superior insulation R-Value of 19.40*, these durable low-maintenance doors give you the ultimate in quiet operation and energy efficiency.





PANEL DESIGNS **ENERGY EFFICIENCY** BB • BEAD BOARD LPBB • LONG BEAD BOARD RE • RECESSED RS • RAISED

Amarr Designer's Choice

Construction

Steel Polyurethane

STEEL

DC3138/DC3200

Triple-Layer: Steel + Insulation + Steel

For the toughest most energy-efficient steel door, Amarr Designer's Choice triple-layer doors include the ultimate in thermal properties, plus a layer of steel for a finished interior look and added durability.

- Heavy-duty Exterior and Interior Steel
- Durable, Reliable, Low Maintenance
- Environmentally Safe Polyurethane Insulation
- · Superior Energy Efficiency
- Extra Quiet Operation

Specifications

Amarr	AMARR Designer's Choice DC3138	AMARR Designer's Choice DC3200
PANEL DESIGNS		
Bead Board	TW/ColorZone	•
Long Bead Board		•
Recessed		•
Raised		•
INSULATION	Polyurethane	Polyurethane
R-VALUE	14.46	19.40 ¹ - 13.35 ²
DOORTHICKNESS	1-3/8" (3.5cm)	2" (5.1cm)
STEEL THICKNESS	27/27 ga	27/27 ga
WOODGRAIN EXTERIOR TEXTURE	•	•
END STILES Painted	•	•
BOTTOM WEATHER SEAL	•	•
DECORATIVE GLASS OPTIONS	Clear only	All
INSULATED GLASS OPTIONS*	Clear only	•
WIND LOAD ³ AVAILABLE	•	•
DOOR WIDTHS	8', 9', 16'	All Standard Sizes
DOOR HEIGHTS	7', 8'	All Standard Sizes
PAINT FINISH WARRANTY	Lifetime	Lifetime
WORKMANSHIP/HARDWARE WARRANTY4	5 Years	Lifetime

True White Bead Board only.

Colors

Amarr steel doors are pre-painted; for custom colors, exterior latex paint must be used. Visit **amarr.com** for instructions on painting. Actual paint colors may vary from samples shown.





SANDTONE















ΜΔΗΩΘΔΝΥ (ΜΥ)*

Over 600 approved SnapDry™
paint colors – approved color list is at amarr.com/amarr color zone Your local Sherwin-Williams store can provide SnapDry™ paint chips

*Price upcharge applies.



Amarr Color Zone*


ENTRE/MATIC

Entrematic

165 Carriage Court Winston-Salem, NC 27105 800.503.DOOR www.amarr.com







subject to change without notice Sectional door products from Entrematic may be the

subject of one or more U.S. and/or foreign, issued and/or pending, design and/or utility patents.

Entrematic and Amarr as words and logos are trademarks owned by Entrematic Group AB or companies within the Entrematic Group.

©Entrematic Group AB 2019. All rights reserved. Printed in USA Form #6390819/15M/GVS

Glass Options

3/32" (0.24cm) Single Strength

CLEAR (C)








Insulated glass available in Clear, Frost and Dark Tint (DC3200 only).



*Price upcharge applies.

DecraTrim Window Inserts


Available with Clear, Obscure, Frost or Dark Tint glass.



DecraGlass™Windows

Available for DC3200 only

Tempered obscure glass with baked-on ceramic designs



* Clear glass with printed frost pattern.

Decorative Hardware





YOUR LOCAL AMARR DEALER:

laboratory test results.

² For all panels and colors except True White Bead Board. Calculated door section

³ It is your responsibility to make sure your garage door meets local building codes.

⁴ For complete warranty details, local Amarr dealer.

^{*}Price upcharge applies

with DASMA TDS-163.